Borrowing a Router for Mobile Devices (Free)

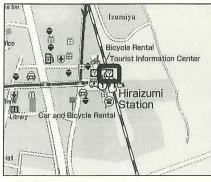
Foreign nationals visiting Japan are eligible to borrow a mobile device router for free from one of the following facilities:

Router check-out and returns:

- Hiraizumi Tourist Information Center (9:00am 5:00pm)
- Tono Tourism Association (9:00am 5:00pm)
- Hanamaki Tourist Center (9:00am-5:00pm)
- Hanamaki Tourist Information (9:00am-5:00pm)
- ※ Limit of one router per person
- X Maximum borrowing period 3 days
- ※ In case of damage or loss it will be a remuneration of 21600 yen
- ※ In case of non-returning, take legal action
- ※ Due to limited stock, service may not be available on your selected day

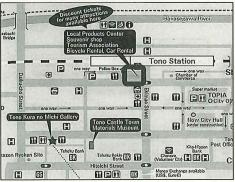
Router Check-out / Return Locations

Hiraizumi Tourist Center



Address: 61-7 Izumiya, Hiraizumi, Hiraizumicho, Nishiiwai, Iwate <u>Directions:</u> 1 min walk from Hiraizumi Station (JR Tohoku), located on the right <u>Phone:</u> 0191-46-2110 <u>Business Hours:</u> 8:30am – 5:00pm

Tono Tourism Association



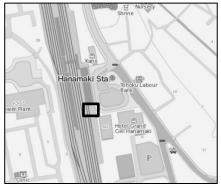
<u>Address:</u> 5-8 Shinkokucho, Tono, Iwate <u>Directions:</u> In front of Tono Station <u>Phone:</u> 0198-62-1333 <u>Business Hours:</u> 8:00am – 7:00pm

Hanamaki Tourist Center



Address: 10-87-7 Yasawa, Hanamaki, Iwate (Shin-Hanamaki Station) Directions: Located on the first floor of Shin-Hanamaki Station Phone: 0198-31-2244 Business Hours: 9:00am – 6:00pm (May to Oct), 9:00am – 5:30pm (Nov to Apr), Closed Dec 31st to Jan 1st

Hanamaki Tourist Information



Address: 1-1-46 Oodori, JR Hanamaki station, Hanamaki-shi, Iwate <u>Directions:</u> 1 min. walk from JR HANAMAKI station <u>Phone:</u> 0198-24-1931

Business Hours: Open daily from 9 a.m. to 6 p.m. from Apr. to Aug. and from 9 a.m. to 5:30 p.m. from Sep. to Mar. Closed from 31st Dec. to 3rd Jan.



